## CALIFORNIA BOARD OF BARBERING AND COSMETOLOGY



NOVEMBER 19, 2020 Board Meeting

#### PUBLIC TELECONFERENCE



BOARD MEMBERS: Lisa Thong, President Dr. Kari Williams, Vice President Jacquelyn Crabtree Andrew Drabkin Derick Matos Calimay Pham Christie Tran Steve Weeks CALIFORNIA BOARD OF BARBERING AND COSMETOLOGY BOARD MEETING NOTICE AND AGENDA \*



Action may be taken on any item listed on the agenda.

#### PUBLIC TELECONFERENCE MEETING

#### November 19, 2020 9:00am - Until Completion of Business

NOTE: Pursuant to the provisions of Governor Gavin Newsom's Executive Order N-29-20, dated March 17, 2020, neither Board member locations nor a public meeting location are provided. Public participation may be through teleconferencing as provided below.

Important Notices to the Public: The Board of Barbering and Cosmetology will hold a public meeting via a Webex Events. To participate in the WebEx Events meeting, please log on to this website the day of the meeting:

https://dca-meetings.webex.com/dcameetings/onstage/g.php?MTID=e82ee79f7e2906355a4932ce7eb2ce2aa

# **INSTRUCTIONS FOR PARTICIPATION: Please see the instructions attached hereto to observe and participate in the meeting using WebEx from a Microsoft Windows-based PC.**

Members of the public may but are not obligated to provide their names or personal information as a condition of observing or participating in the meeting. When signing into the WebEx platform, participants may be asked for their name and email address. Participants who choose not to provide their names will be required to provide a unique identifier such as their initials or another alternative, so that the meeting moderator can identify individuals who wish to make public comment; participants who choose not to provide their email address may utilize a fictitious email address in the following sample format: XXXXX@mailinator.com.

Public comments will be limited to two minutes unless, in the discretion of the Board, circumstances require a shorter period; members of the public will not be permitted to "yield" their allotted time to other members of the public to make comments.

## \* This meeting was not a regularly scheduled meeting of the Board and was only added to address one item required for the Board's Sunset Review.

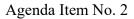
#### **OPEN SESSION:**

- 1. Call to Order/ Roll Call/ Establishment of Quorum (Lisa Thong)
- 2. Review and Approval of Addedum to the Sunset Review Report
- Public Comment on Items Not on the Agenda Note: The Board may not discuss or take any action on any item raised during this public comment section, except to decide whether to place the matter on the agenda of a future meeting (Government Code Sections 11125, 1125.7(a))
- 4. Adjournment

Action may be taken on any item on the agenda. The time and order of agenda items are subject to change at the discretion of the Board President and may be taken out of order. In accordance with the Bagley-Keene Open Meeting Act, all meetings of the Board are open to the public.

\*Government Code section 11125.7 provides the opportunity for the public to address each agenda item during discussion or consideration by the Board prior to the Board taking any action on said item. Members of the public will be provided appropriate opportunities to comment on any issue before the Board, but the Board President may, at his or her discretion, apportion available time among those who wish to speak. Individuals may appear before the Board to discuss items not on the agenda; however, the Board can neither discuss nor take official action on these items at the time of the same meeting (Government Code sections 11125, 11125.7(a)).

The meeting is being held via Webex Events. The meeting is accessible to the physically disabled. A person who needs disability-related accommodation or modification in order to participate in the meeting may make a request by contacting: Marcene Melliza at (916) 575-7121, email: marcene.melliza@dca.ca.gov, or send a written request to the Board of Barbering and Cosmetology, PO Box 944226, Sacramento, CA 94244. Providing your request is a least five (5) business days before the meeting will help to ensure availability of the requested accommodations. TDD Line: (916) 322-1700.





BUSINESS, CONSUMER SERVICES, AND HOUSING AGENCY – GAVIN NEWSOME, GOVERNOR DEPARTMENT OF CONSUMER AFFAIRS BOARD OF BARBERING AND COSMETOLOGY P.O. Box 944226, Sacramento, CA 94244-2260 P (800) 952-5210 F (916) 928-6810 www.barbercosmo.ca.gov



December 1, 2020

The Honorable Steven Glazer, Chair Senate Committee on Business, Professions and Economic Development State Capitol Sacramento, CA 95814 The Honorable Evan Low, Chair Assembly Committee on Business, Professions and Economic Development State Capitol Sacramento, CA 95814

Dear Senator Glazer and Assembly Member Low,

On behalf of the Board of Barbering and Cosmetology (Board), it is my pleasure to provide the attached addendum to the Board's 2018 Sunset Report. This addendum provides the requested information on the Boards response to the COVID-19 pandemic as well as updated statistics for our licensing, examinations and enforcement units.

We look forward to working with the Legislature, Administration and our stakeholders to further the Board's mission of consumer protection.

Respectfully,

Kunderwood

Kristy Underwood Executive Officer California Board of Barbering and Cosmetology

#### Board Actions and Responses to COVID-19.

1. In response to COVID-19, has the board implemented teleworking policies for employees and staff?

The Board established teleworking on March 20, 2020 as a result of the COVID-19 pandemic. The Board currently operates with 85% of staff teleworking. The remainder of the staff work in the office and practice social distancing.

a. How have those measures impacted board operations? If so, how?

The majority of the Board's staff operates out of the Sacramento headquarters office and have not been impacted. The impact is at the two examination facilities located in Fairfield and Glendale.

On March 17, 2020 the Board closed its examination facilities. The Fairfield site reopened on June 22, 2020 and the Glendale site reopened on June 29, 2020. Both sites reopened at reduced capacity to allow for social distancing. Prior to the pandemic, the daily number of candidates examined by the Board was 64 candidates at the Fairfield site and 96 candidates at the Glendale site. In order to maintain social distancing, the Board is now examining 36 at the Fairfield site and 64 at the Glendale site.

The Board is currently working on re-scheduling the candidates that had their exam canceled as well as all the candidates who applied during the pandemic. The Board's examination sites are currently booked through the end of 2020.

2. In response to COVID-19, has the board utilized any existing state of emergency statutes?

The Board has not utilized any existing state of emergency statutes.

- a. If so, which ones, and why?
- 3. Pursuant to the Governor's Executive Orders N-40-20 and N-75-20, has the board worked on any waiver requests with the Department?

The Board has not worked on any waiver requests with the Department.

- a. Of the above requests, how many were approved?
- b. How many are pending?
- c. How many were denied?
- d. What was the reason for the outcome of each request?
- 4. In response to COVID-19, has the board taken any other steps or implemented any other policies regarding licensees or consumers?

As a result of COVID-19, the Board has taken several steps to increase awareness and promote safer practices.

#### **Inspections**

The Board temporarily restructured its inspections program to address the pandemic. Initially, all inspectors were taken out of the field. Inspectors were tasked with calling establishments to provide information on the current health orders. As establishments began to reopen, inspectors returned to the field on an educational basis only. Inspectors visited establishments but did not conduct inspections. Instead, they offered information on the current health orders and provided a Returning to Work checklist created by the Board. As changes were made to the health orders, which varied from allowing outside services to limited services indoors and then ultimately allowing all services indoors, the inspections process has changed as well.

Inspectors are slowly returning to conducting inspections and only inspect if it is safe to do so (such as when all licensees are following the COVID-19 guidance). Inspectors are only inspecting for the most egregious violations that may result in consumer harm.

#### <u>Outreach</u>

The Board prepared a "Returning to Work Checklist" and provided it to establishments that were visited by inspectors as well as emailed the checklist to listserv accounts. The Board has sent various emails to licensees informing them of updates to public health orders and general educational reminders such as the importance of wearing a mask and social distancing. The Board also developed a COVID-19 informational page on its website that includes:

- COVID-19 Information
- Establishment Guidelines
- Examination Information
- School Information
- Links to:
  - The California Department of Public Health
  - U.S. Center for Disease Control
  - The Department of Consumer Affairs COVID-19 Information
  - o The Board's News Release Encouraging Proper Handwashing

In addition, the Board has translated all of its COVID-19 information into Korean, Spanish, and Vietnamese.

Board staff have also participated in various events to help licensees understand the importance of staying safe and to promote the guidance established by the State's Department of Public Health and individual county departments of public health. Board staff have:

- Participated in 19 outreach events
- Sent informational emails to 532,212 licensees and interested parties

In November, as part of the Governor's Task Force, the Board worked with San Bernardino, Riverside and Los Angeles counties to provide assistance in promoting guidelines that will reduce the spread of COVID-19. In doing so, the Board completed the following:

- Visited all establishments in San Bernardino County to educate licensees on the importance of encouraging clients to follow health guidance.
- Conducted joint inspections with the Los Angeles Department of Public Health to demonstrate a united front in the industry.
- Conducted joint inspections with the Riverside Department of Public Health to demonstrate a united front in the industry.

The Board plans to continue with outreach and inspections throughout the coming year to help reduce the spread of COVID-19.

5. Has the board recognized any necessary statutory revisions, updates or changes to address COVId-19 or any future State of Emergency Declarations?

The Board's current health and safety regulations exist to ensure customers are protected when receiving beauty and barbering services. These regulations are reviewed and approved by the California Department of Public Health prior to adoption. The Board believes that the current regulations are enough to reduce the spread of any future pandemic, however, the Board's Health and Safety Committee is meeting on December 18, 2020 and will discuss if any guidance measures should be placed into regulations.

Licensing Data							
	FY 2017/18	FY 2018/19	FY 2019/20				
Total Licenses Issued	26,552	27,728	22,958				
Total Licenses Renewed	234,274	240,530	242,109				

Table 6. Licensee Population							
		FY	FY	FY			
		2017/18	2018/19	2019/20			
	Active	46,999	47,776	47,707			
	Delinquent	4,265	4,835	6,034			
Establishments	Retired	1	1	1			
	Out of State	N/A	N/A	N/A			
	Out of Country	N/A	N/A	N/A			
	Active	32	33	30			
	Delinquent	12	15	18			
Mobile Unit	Retired	0	0	0			
	Out of State	N/A	N/A	N/A			
	Out of Country	N/A	N/A	N/A			
	Active	24,896	25,616	26,492			
	Delinquent	5,079	5,616	5,606			
Barber	Retired	7	6	14			
	Out of State	1,625	N/A	N/A			
	Out of Country	3	N/A	N/A			
	Active	1,410	1,516	1,487			
Barber	Delinquent	0	0	0			
	Retired	N/A	N/A	N/A			
Apprentice	Out of State	N/A	N/A	N/A			
	Out of Country	N/A	N/A	N/A			
	Active	260,069	255,151	254,354			
	Delinquent	54,485	58,278	54,893			
Cosmetology	Retired	33	31	79			
	Out of State	27,716	N/A	N/A			
	Out of Country	248	N/A	N/A			
	Active	1,411	1,419	1,305			
Cosmetology	Delinquent	0	0	0			
•••	Retired	N/A	N/A	N/A			
Apprentice	Out of State	N/A	N/A	N/A			
	Out of Country	N/A	N/A	N/A			

		FY	FY	FY
		FY2017/18	2018/19	2019/20
	Active	1,335	1,272	1,222
	Delinquent	437	439	423
Electrology	Retired	1	1	3
	Out of State	199	N/A	N/A
	Out of Country	7	N/A	N/A
	Active	1	1	0
Electrology	Delinquent	0	0	0
••	Retired	N/A	N/A	N/A
Apprentice	Out of State	N/A	N/A	N/A
	Out of Country	N/A	N/A	N/A
	Active	103,981	102,904	102,977
	Delinquent	25,939	27,015	25,845
Manicurist	Retired	9	9	13
	Out of State	16,336	N/A	N/A
	Out of Country	271	N/A	N/A
	Active	71,333	72,983	75,198
	Delinquent	14,166	15,734	15,478
Esthetician	Retired	2	2	4
	Out of State	7,249	N/A	N/A
	Out of Country	71	N/A	N/A
NOTE: "Out of State" and 'C be counted in both.	out of Country' are two mu	utually exclusive cate	egories. A licens	see should not

Table 7a Li	censing Data b	у Туре									
						Pen	ding Applica			Cycle Tim	ies
Application Type		Received	Approved	Closed	pansal	Total (Close of FY)	Outside Board Control	Within Board Control	Complete Applications	Incomplete Applications	Combined, IF unable to separate out
	Barber	5,138	4,584	629	2,275	388	298	90	19	69	24
	Barber Apprentice	869	885	14	885	22	0	22	19	88	25
	Cosmetology	16,322	14,864	1,636	7,151	1,576	1,165	411	19	74	25
FY	Cosmetology Apprentice	701	727	17	727	11	3	8	20	121	28
2017/18	Electrology	43	36	5	2	4	2	2	18	56	19
	Electrology Apprentice	1	1	0	1	0	0	0	14	0	14
	Esthetician	7,819	7,176	658	4,499	913	710	203	23	66	27
	Manicurist	8,267	6,821	1,085	3,399	1,617	1,467	150	21	108	33
	Establishments	7,939	7,610	612	7,609	542	335	207	20	49	25
	Mobile Units	11	4	1	4	7	7	0	0	88	88
	Barber	5,952	5,316	634	1,998	346	218	128	12	55	17
	Barber Apprentice	886	866	17	866	95	83	12	18	81	27
	Cosmetology	14,856	13,430	1,999	6,599	1,006	706	300	15	61	20
	Cosmetology Apprentice	877	851	18	851	104	80	24	17	67	24
FY 2018/19	Electrology	83	73	11	33	6	4	2	14	16	15
2018/19	Electrology Apprentice	0	0	0	0	0	0	0	0	0	0
	Esthetician	8,361	7,785	986	5,031	549	343	206	15	55	18
	Manicurist	9,107	8,352	1,728	4,587	647	479	168	15	66	19
	Establishments	8,443	7,744	663	7,744	538	289	249	17	46	22
	Mobile Units	7	6	3	6	5	4	1	0	118	118

Table 7a L	Table 7a Licensing Data by Type (con't)										
						Pending Applications			Cycle Times		
Application Type		Received	Approved	Closed	lssued	Total (Close of FY)	Outside Board Control	Within Board Control	Complete Applications	Incomplete Applications	Combined, IF unable to separate out
	Barber	5,124	4,627	563	1,704	145	142	3	17	78	22
	Barber Apprentice	826	828	5	828	72	72	0	21	74	41
	Cosmetology	11,335	10,424	1,374	4,845	383	377	6	20	86	28
	Cosmetology Apprentice	667	653	17	652	65	65	0	22	76	42
FY 2019/20	Electrology	62	57	8	31	1	1	0	8	20	20
	Electrology Apprentice	0	0	0	0	0	0	0	0	0	0
	Estetician	7,659	7,437	505	4,224	189	187	2	20	80	26
	Manicurist	7,781	7,705	539	3,676	162	161	1	21	114	28
	Establishments	7,786	7,014	579	7,014	319	315	4	21	57	29
	Mobile Units	14	5	5	5	9	9	0	67	161	142

Table 7b. Total Licensing Data			
	FY 2017/18	FY 2018/19	FY 2019/20
Initial Licensing Data:			
*Initial License/Initial Examination Applications Received	47,110	48,572	41,254
*Initial License/Initial Examination Applications Approved	42,708	44,423	38,750
*Initial License/Initial Examination Applications Closed	4,657	6,059	3,595
Licenses Issued	26,552	27,715	22,979
Initial License/Initial Exam Pending Application Data:			
Pending Applications (total at close of FY)	5,080	3,297	1,348
Pending Applications (outside of board control) *	3,987	2,207	1,332
Pending Applications (within the board control) *	1,093	1,090	16
Initial License/Initial Exam Cycle Time Data (WEIGHTED AVERAG	E):		
Average Days to Application Approval (all - complete/incomplete)	26	51	39
Average Days to Application Approval (incomplete applications) *	74	191	132
Average Days to Application Approval (complete applications) *	20	15	19
License Renewal Data:			
Licenses Renewed	234,274	240,530	242,109

\*Optional. List if tracked by the board. NOTE: The values in Table 7b are the aggregates of values contained in Table 7a.

Calendar Year	Initial Applications Received	Application Denials Due to Criminal Convictions	Percent of Application Denials Due to Criminal Convictions
2016	25,296	1	.003%
2017	23,830	3	.013%
2018	29,795	5	.017%
2019	31,386	1	.003%
Total	164,055	13	

F	Y 2017 through 2020	Licensure Denials an	d Criminal Convic	tions			
FY 2017/18 (2 denials)	243.4(e)(1) Assault and Battery (Sexual Battery)	O.C.G.A. 16-6-16 Masturbation for hire, O.C.G.A. 16-6-17 Giving massages in place used for lewdness, prostitution, assignation, or masturbation for hire, O.C.G.A. 43-24A-15 Massage Therapy Practice Unlawful acts, PC 647(b) Prostitution					
FY 2018/19 (4 denials)	PC 187. (a) Murder is the unlawful killing of a human being, or a fetus, with malice aforethought.	PC 311.4 (c) Every person who, with knowledge that a person is a minor under the age of 18 years, or who, while in possession of any facts on the basis of which he or she should reasonably know that the person is a minor under the age of 18 years, knowingly promotes, employs, uses, persuades, induces, or coerces a minor under the age of 18 years, or any parent or guardian of a minor under the age of 18 years under his or her control who knowingly permits the minor, to engage in or assist others to engage in either posing or modeling alone or with others for purposes of preparing any representation of information, data, or image, including, but not limited to, any film, filmstrip, photograph, negative, slide, photocopy, videotape, video laser disc, computer hardware, computer floppy disc, data storage media, CD-ROM, or computer-generated equipment or any	PC 288a(c)(1) (a) Except as provided in subdivision (i), a person who willfully and lewdly commits any lewd or lascivious act, including any of the acts constituting other crimes provided for in Part 1, upon or with the body, or any part or member thereof, of a child who is under the age of 14 years, with the intent of arousing, appealing to, or gratifying the lust, passions, or sexual desires of that person or the child, is guilty of a felony and shall be punished by imprisonment in the state prison for three, six, or eight years. (c) (1) A person who commits an act described in subdivision (a) with the intent described in that subdivision, and the victim is a child of 14 or 15 years, and that person is at least 10 years older	PC 288a(c)(1) (a) Except as provided in subdivision (i), a person who willfully and lewdly commits any lewd or lascivious act, including any of the acts constituting other crimes provided for in Part 1, upon or with the body, or any part or member thereof, of a child who is under the age of 14 years, with the intent of arousing, appealing to, or gratifying the lust, passions, or sexual desires of that person or the child, is guilty of a felony and shall be punished by imprisonment in the state prison for three, six, or eight years. (c) (1) A person who			

FY 2019/20		other computer- generated image that contains or incorporates in any manner, any film, filmstrip, or a live performance involving, sexual conduct by a minor under the age of 18 years alone or with other persons or animals, is guilty of a felony. It is not necessary to prove commercial purposes in order to establish a violation of this subdivision.	than the child, is guilty of a public offense and shall be punished by imprisonment in the state prison for one, two, or three years, or by imprisonment in a county jail for not more than one year. In determining whether the person is at least 10 years older than the child, the difference in age shall be measured from the birth date of the person to the birth date of the child.	commits an act described in subdivision (a) with the intent described in that subdivision, and the victim is a child of 14 or 15 years, and that person is at least 10 years older than the child, is guilty of a public offense and shall be punished by imprisonment in the state prison for one, two, or three years, or by imprisonment in a county jail for not more than one year. In determining whether the person is at least 10 years older than the child, the difference in age shall be measured from the birth date of the person to the birth date of the child.					
(1 denial)	Any military member who sexually assaults, rapes, or physically abuses or threatens to abuse a child under the age of 16 will be charged under Article 120b of the Uniform Code of Military Justice (UCMJ). Adultery in the military is addressed under Article 134 of the UCMJ. Article 131 (Perjury) of the UCMJ. The act of giving false testimony can only be committed during a judicial proceeding.								

Calendar Year	Licenses Disciplined Due to Criminal Convictions	Enforcement Cases	Percent Disciplined Due to Criminal Convictions
2016	0	45	0%
2017	0	100	0%
2018	1	57	1.8%
2019	1	65	1.5%
Total	5	379	1.32%

#### **Correctional Facilities**

Date of Examination	Type of Examination	# of Examinees	# Passed Written	# Passed Practical
5/19/2015	Cosmetology	7	7	7
6/4/2015	Cosmetology	6	6	6
6/4/2015	Manicuring	1	1	1
5/17/2016	Cosmetology	5	5	4
5/24/2016	Cosmetology	7	7	7
4/25/2017	Cosmetology	4	4	4
6/20/2017	Cosmetology	5	5	5
7/25/2018	Cosmetology	4	4	1
7/31/2018	Cosmetology	2	2	2
08/06/2019	Cosmetology	2	2	2
Total		43	43	39

ination Data					Table 8. Examination Data									
National-Interstate Council of State Boards of Cosmetology														
¥														
-				-		-	Pass							
							<u>%</u>							
,						-	40%							
,		-	-		-	-	78%							
3,958	81%	23	48%	403	86%	99	90%							
22	77%	0	0%	0	0%	0	0%							
1,163	76%	82	49%	2,168	79%	45	71%							
# of Pass # of P				# of	Pass	# of	Pass							
Candidates	%	Candidates	%	Candidates	%	Candidates	%							
2,304	52%	219	39%	37	54%	10	40%							
5,438	72%	678	47%	279	83%	71	77%							
4,725	79%	23	35%	433	88%	85	91%							
37	76%	0	0%	0	0%	0	0%							
1,406	74%	115	58%	3,255	81%	47	66%							
,				,										
# of	Pass	# of	Pass	# of	Pass	# of	Pass							
Candidates		Candidates	%	Candidates	%	Candidates	%							
		149	25%	62	60%	5	40%							
,		-		-		52	87%							
,							89%							
							0%							
1,381	76%	95	53%	2,541	83%	31	61%							
	Englis # of Candidates 1,955 5,531 3,958 22 1,163 # of Candidates 2,304 5,438 4,725 37 1,406 # of Candidates 1,790 4,057 4,064 32	English          # of        Pass          Candidates        %          1,955        76%          5,531        77%          3,958        81%          22        77%          1,163        76%          2        77%          1,163        76%          22,304        52%          5,438        72%          4,725        79%          37        76%          1,406        74%          4,725        79%          37        76%          1,406        74%          4,790        56%          4,057        71%          4,064        78%          32        75%	National-Interstate C          INITIAL          Examination          English        Spanis          # of        Pass        # of        Candidates          1,955        76%        235        235          5,531        77%        702        3,958        81%        23          22        77%        0        0        1,163        76%        82          # of        Pass        # of        Candidates        %        Candidates        23        23        24        76%        0        1        163        76%        82        40        23        24        26	National-Interstate Council o INITIAL WRITTE Examination Pass          English        Spanish          # of        Pass        # of        Pass          Candidates        %        Candidates        %          1,955        76%        235        64%          5,531        77%        702        45%          3,958        81%        23        48%          22        77%        0        0%          1,163        76%        82        49%          23        76%        82        49%          23        76%        82        49%          23        76%        82        49%          406        Pass        # of        Pass          Candidates        %        239%        35%          37        76%        01        0%          37        76%        0        0%          37        76%        0        0%          4,057        71%        485        46%          4,057        71%        485        46%          4,064        78%        37        59% <td>National-Interstate Council of State Boards INITIAL WRITTEN EXAMINATIO Examination Pass Results by Lan          English        Spanish        Vietnam          # of        Pass        # of        Candidates        %        Gandidates        %        Candidates        %        Gandidates        %        Gandidates</td> <td>National-Interstate Council of State Boards of Cosme INITIAL WRITTEN EXAMINATIONS Examination Pass Results by Language          English        Spanish        Vietnamese          # of        Pass        # of        Pass        # of        Pass          # of        Pass        # of        Candidates        %        Candidates        %          1,955        76%        235        64%        50        86%          5,531        77%        702        45%        408        79%          3,958        81%        23        48%        403        86%          22        77%        0        0%        0        0%          1,163        76%        82        49%        2,168        79%          # of        Pass        # of        Pass        # of        Pass          2,304        52%        219        39%        37        54%          5,438        72%        678        47%        279        83%          4,725        79%        23        35%        433        88%          37        76%        0        0%        0        0%    <td>National-Interstate Council of State Boards of Cosmetology INITIAL WRITTEN EXAMINATIONS Examination Pass Results by Language          English        Spanish        Vietnamese        Korea          # of        Pass        # of        Pass        # of        Candidates        %        D        Sister S</td></td>	National-Interstate Council of State Boards INITIAL WRITTEN EXAMINATIO Examination Pass Results by Lan          English        Spanish        Vietnam          # of        Pass        # of        Candidates        %        Gandidates        %        Candidates        %        Gandidates        %        Gandidates	National-Interstate Council of State Boards of Cosme INITIAL WRITTEN EXAMINATIONS Examination Pass Results by Language          English        Spanish        Vietnamese          # of        Pass        # of        Pass        # of        Pass          # of        Pass        # of        Candidates        %        Candidates        %          1,955        76%        235        64%        50        86%          5,531        77%        702        45%        408        79%          3,958        81%        23        48%        403        86%          22        77%        0        0%        0        0%          1,163        76%        82        49%        2,168        79%          # of        Pass        # of        Pass        # of        Pass          2,304        52%        219        39%        37        54%          5,438        72%        678        47%        279        83%          4,725        79%        23        35%        433        88%          37        76%        0        0%        0        0% <td>National-Interstate Council of State Boards of Cosmetology INITIAL WRITTEN EXAMINATIONS Examination Pass Results by Language          English        Spanish        Vietnamese        Korea          # of        Pass        # of        Pass        # of        Candidates        %        D        Sister S</td>	National-Interstate Council of State Boards of Cosmetology INITIAL WRITTEN EXAMINATIONS Examination Pass Results by Language          English        Spanish        Vietnamese        Korea          # of        Pass        # of        Pass        # of        Candidates        %        D        Sister S							

#### WRITTEN EXAMINATION

Table 8. Examination Data										
National-Interstate Council of State Boards of Cosmetology										
	WRITTEN RETAKE EXAMINATIONS									
	Examination Pass Results by Language									
	Englis		Spanis		Vietnam		Korea			
FY 2017/18	# of	Pass	# of	Pass	# of	Pass	# of	Pass		
	Candidates	%	Candidates	%	Candidates	%	Candidates	%		
Barber	1,118	55%	186	47%	11	64%	7	71%		
Cosmetology	3,138	40%	1,234	28%	239	47%	65	49%		
Esthetician	1,281	51%	11	36%	159	49%	21	81%		
Electrology	13	46%	11	36%	0	0%	0	0%		
Manicurist	667	43%	37	54%	927	46%	28	46%		
FY 2018/19	# of	Pass	# of	Pass	# of	Pass	# of	Pass		
FT 2010/19	Candidates	%	Candidates	%	Candidates	%	Candidates	%		
Barber	1,687	36%	275	25%	24	33%	8	25%		
Cosmetology	2,909	34%	1192	22%	122	42%	22	52%		
Esthetician	1,516	49%	25	28%	106	56%	15	73%		
Electrology	18	50%	0	0%	0	0%	0	0%		
Manicurist	479	43%	63	43%	1,261	41%	22	45%		
	# of	Pass	# of	Pass	# of	Pass	# of	Pass		
FY 2019/20	Candidates	%	Candidates	%	Candidates	%	Candidates	%		
Barber	1,916	39%	350	23%	45	44%	9	11%		
Cosmetology	2,896	38%	1019	30%	113	43%	24	67%		
Esthetician	1,531	41%	25	28%	104	60%	10	70%		
Electrology	11	55%	0	0%	0	0%	0	0%		
Manicurist	530	43%	83	23%	1,227	41%	15	33%		

#### WRITTEN EXAMINATION CONTINUED

Table 8. Exam	ination Data							
National-Interstate Council of State Boards of Cosmetology INITIAL AND RETAKE WRITTEN EXAMINATIONS RESULTS COMBINED								
	Examination Pass Results by Language							
	Englis	h	Spanis		Vietnam		Korea	n
EV 0047/40	# of	Pass	# of	Pass	# of	Pass	# of	Pass
FY 2017/18	Candidates	%	Candidates	%	Candidates	%	Candidates	%
Barber	3,073	68%	421	57%	61	82%	12	58%
Cosmetology	8,669	64%	1,936	34%	647	67%	193	68%
Esthetician	5,239	74%	34	44%	562	76%	120	88%
Electrology	35	66%	0	0%	0	0%	0	0%
Manicurist	1,830	64%	119	50%	3,095	69%	73	62%
FY 2018/19	# of	Pass	# of	Pass	# of	Pass	# of	Pass
FT 2010/19	Candidates	%	Candidates	%	Candidates	%	Candidates	%
Barber	4,008	45%	494	31%	61	46%	18	33%
Cosmetology	8,481	58%	1,880	31%	402	71%	95	72%
Esthetician	6,279	71%	49	31%	542	81%	100	88%
Electrology	56	68%	0	0%	0	0%	0	0%
Manicurist	2,027	65%	183	54%	4,555	70%	70	60%
FY 2019/20	# of	Pass	# of	Pass	# of	Pass	# of	Pass
FT 2019/20	Candidates	%	Candidates	%	Candidates	%	Candidates	%
Barber	3,722	47%	505	23%	107	53%	14	21%
Cosmetology	7,064	58%	1587	34%	342	67%	76	80%
Esthetician	5,631	68%	63	46%	588	84%	66	86%
Electrology	42	71%	0	0%	0	0%	0	0%
Manicurist	2,086	63%	183	38%	3,792	70%	46	52%

#### WRITTEN EXAMINATION CONTINUED

Note: National written examination administered effective May 1, 2009.

#### PRACTICAL EXAMINATION

	Examination Title	Natior	nal-Interstate Cou INITIAL PRACTIO Exami		ON RESULTS	tology	
	License Type	Barber	Cosmetology	Esthetician	Electrology	Manicurist	
FY 2017/18	# of Candidates Pass %	2,214 80%	6,730 76%	4,474 95%	23 96%	3,518 71%	
FY 2018/19	# of Candidates Pass %	2,585 63%	6,570 71%	5,367 88%	38 68%	4,924 71%	
FY 2019/20	# of Candidates Pass %	2,000 61%	4,872 70%	4,751 84%	32 59%	4,155 68%	
	Examination Title	National-Interstate Council of State Boards of Cosmetology RETAKE PRACTICAL EXAMINATION RESULTS mination Title Examination Pass Results					
	License Type	Barber	Cosmetology	Esthetician	Electrology	Manicurist	
FY 2017/18	# of Candidates Pass %	<u>877</u> 65%	2,857 69%	571 92%	4	1,735 67%	
FY 2018/19	# of Candidates Pass %	1,321 51%	2,805 56%	616 68%	100 % 10 60%	<u>1,711</u> 61%	
FY 2019/20	# of Candidates Pass %	1,023 49%	2,000 53%	655 64%	<u>19</u> 84%	1,570 57%	
	Examination Title		nal-Interstate Cou RETAKE PRACT Exami		TION RESULTS		
	License Type	Barber	Cosmetology	Esthetician	Electrology	Manicurist	
FY 2017/18	# of Candidates Pass %	3,091 76%	9,587 74%	5,045 95%	27 96%	5,253 70%	
FY 2018/19	# of Candidates Pass %	<u>3,906</u> 59%	9,375 67%	5,983 86%	48 67%	6,635 68%	
FY 2019/20	# of Candidates Pass %	3,023 57%	6,873 65%	5,406 81%	51 69%	5,725 65%	
Date	e of Last OA	2015	2017	2013	2012	2017	
	f OA Developer		Interstate Counc				
Tarç	get OA Date	2020	2022 ninistered effective Oct	2019	2018	2024	

#### ENFORCEMENT

Performance Measure	Definition	Target	Actual FY 2019/20
PM1 Volume	Number of complaints received.	*	6,343
PM2 Cycle Time	Average number of days to complete complaint intake.	10 days	7 days
PM3 Cycle Time	Average number of days to complete closed cases not resulting in formal discipline.	120 days	71 days
PM4 Cycle Time	Average number of days to complete cases resulting in formal discipline.	540 days	604 days
PM5 Efficiency (cost)	Average cost of intake and investigation for complaints not resulting in formal discipline.	**	N/A
PM6 Customer Satisfaction	Customer satisfaction with the service received during the enforcement process.	75% Satisfaction	***
PM7 Cycle Time (probation monitoring)	Average number of days from the date a probation monitor is assigned to a probationer to the date the monitor makes first contact.	15 days	1 day
PM8 Initial Contact Cycle Time (probation monitoring)	Average number of days from the time a violation is reported to the program to the time the monitor responds.	5 days	1 day

Trends by Case Type							
	FY	FY	FY				
	2017/18	2018/19	2019/20				
Complaints Received Intake	5,502	4,886	6,343				
Criminal Convictions Cases Opened	11	7	9				
Application Cases Opened for Fraudulent Documents	1,539	489	5				
Exam Applications Denied	444	538	10				
Licenses Revoked Fraudulent Documents	2	0	0				
Licenses Surrendered Fraudulent Documents	2	0	0				
<b>Complaints Received</b> from External Stakeholders	3,196	3,403	5,510				

Table 9a. Enforcement Statistics						
	FY 2017/18	FY 2018/19	FY 2019/20			
COMPLAINT						
Intake						
Received	5,502	4,886	6,346			
Closed	1	3	22			
Referred to Investigator	5,401	4,810	6,281			
Average Time to Close	3	4	7			
Pending (close of FY)	35	108	151			
Source of Complaint						
Public	3,179	3,384	5,471			
Licensee/Professional Groups	5	4	1			
Governmental Agencies	12	17	38			
Other	2,306	1,481	832			
Conviction/Arrest						
Conviction Received	11	17	9			
Conviction Closed	0	0	0			
Average Time to Close	1	7	5			
Conviction Pending (close of FY)	0	3	1			
LICENSE DENIAL						
License Applications Denied	444	537	10			
Statement of Issues Filed	5	22	3			
Statement of Issues Withdrawn	0	0	1			
Statement of Issues Dismissed	0	0	0			
Statement of Issues Declined	0	0	0			
Average Days Statement of	0	153	372			
Issues	0	100	512			
ACCUSATION						
Accusations Filed	65	78	71			
Accusations Withdrawn	5	1	3			
Accusations Dismissed	1	0	1			
Accusations Declined	0	2	0			
Average Days Accusations	631	665	520			
Pending (close of FY)	33	39	13			
DISCIPLINE						
Disciplinary Actions			07			
Proposed/Default Decisions	29	26	27			
Stipulations	38	54	36			
Average Days to Complete	651	633	691			
AG Cases Initiated	91	101	73			
AG Cases Pending (close of FY)	78	87	66			

Disciplinary Outcomes			
Revocation	30	17	30
Voluntary Surrender	16	14	27
Suspension	0	1	1
Probation with Suspension	43	36	35
Probation	12	12	6
Probationary License Issued	0	0	0
Other	0	0	0
PROBATION			
New Probationers	50	50	33
Probations Successfully Completed	64	36	29
Probationers (close of FY)	135	142	145
Petitions to Revoke Probation	20	7	6
Probations Revoked	12	9	3
Probations Modified	0	0	0
Probations Extended	2	1	1
Probationers Subject to Drug Testing	N/A	N/A	N/A
Drug Tests Ordered	N/A	N/A	N/A
Positive Drug Tests	N/A	N/A	N/A
Petition for Reinstatement Granted	2	2	2
DIVERSION			
New Participants	N/A	N/A	N/A
Successful Completions	N/A	N/A	N/A
Participants (close of FY)	N/A	N/A	N/A
Terminations	N/A	N/A	N/A
Terminations for Public Threat	N/A	N/A	N/A
Drug Tests Ordered	N/A	N/A	N/A
Positive Drug Tests	N/A	N/A	N/A

Table 9b. Enforcement Statistics			
	FY 2017/18	FY 2018/19	FY 2019/20
INVESTIGATION			
All Investigations			
First Assigned	5,412	4,826	6,291
Closed	4,836	5,444	5,568
Average days to close	89	79	67
Pending (close of FY)	1,633	1,024	1,721
Desk Investigations			
Closed	5,066	5,449	5,685
Average days to close	49	45	33
Pending (close of FY)	1,041	348	1,123
Non-Sworn Investigation			
Closed	1,223	1,398	1,460
Average days to close	104	103	114
Pending (close of FY)	511	381	333
Sworn Investigation			
Closed	17	11	13
Average days to close	198	322	182
Pending (close of FY)	10	9	9
COMPLIANCE ACTION			
ISO & TRO Issued	0	0	0
PC 23 Orders Requested	2	0	0
Other Suspension Orders	0	0	0
Public Letter of Reprimand	0	0	0
Cease & Desist/Warning	0	0	0
Referred for Diversion	0	0	0
Compel Examination	0	0	0
CITATION AND FINE			
Citations Issued	12,459	15,075	9,997
Average Days to Complete	36	32	22
Amount of Fines Assessed	\$4,745,162	\$6,187,226	\$4,683,837
Reduced, Withdrawn, Dismissed	N/A	N/A	N/A
Amount Collected	\$4,918,344	\$5,781,750	\$3,554,313
CRIMINAL ACTION			
Referred for Criminal Prosecution	4	0	0

Table 10. Enforcement Aging									
	FY 2017/18	FY 2018/19	FY 2019/20	Cases Closed	Average %				
Attorney General Cases (Average %)									
Closed Within:									
0 - 1 Year	8	13	6	27	12%				
1 - 2 Years	36	42	42	120	55%				
2 - 3 Years	19	20	18	57	26%				
3 - 4 Years	2	4	4	10	5%				
Over 4 Years	2	1	2	5	4%				
Total Attorney General Cases									
Closed	67	80	72	219	N/A				
Investigations (Average %)	l.								
Closed Within:									
90 Days	3,047	3,742	4,156	10,945	69%				
91 - 180 Days	1,034	1,059	758	2,851	18%				
181 - 1 Year	624	498	517	1,639	10%				
1 - 2 Years	115	134	128	377	2%				
2 - 3 Years	12	9	6	27	.002%				
Over 3 Years	4	2	3	9	.0005%				
Total Investigation Cases									
Closed	4,836	5,444	5,568	15,848	N/A				

<b>Board Enforcement Cases - DAG Case Statistics</b>								
	FY	FY						
	2017/18	2018/19	2019/20					
Referred	91	101	73					
Accusations Filed	65	78	71					
Statements of Issues Filed	5	22	3					
Average Days to Complete	651	633	691					

Complaint Case Final Decision Types									
	FY	FY	FY	<b>T</b> . ( . )	Description				
	2017/18	2018/19	2019/20	Total	Percent				
Default Decisions	21	12	34	67	29%				
Proposed Decisions	8	14	11	33	14%				
Stipulated Settlement Decisions	38	54	40	132	57%				
Grand Total	67	80	85	232	N/A				

Most Common Complaint Allegations									
	FY 2017/18		FY 2017/18		FY 2019/20		Total		
Health and Safety	1,604	41%	1,647	39%	3,473	56%	6,724	47%	
Non-Jurisdictional	319	8%	353	8%	645	10%	1,317	9%	
Incompetence/Negligence	438	11%	410	9%	266	4%	1,114	8%	
Unlicensed	1,555	40%	1,865	44%	1,815	30%	5,235	36%	
Total	3,916		3,916		6,199		14,390		

Cite and Fine Program Statistics						
	FY		FY	FY	FY	
	2016/17		2017/18	2018/19	2019/20	
Establishments Inspected	14,151		11,061	11,458	6,337*	
Citations Issued to	40 427		6 007	8,404	4,965*	
Establishments	10,437		6,007	0,404	4,903	
Citations Issued to Individuals	8,034		5,842	6,998	5,015*	
Total Citations Issued	18,471		12,776	15,402	9,980*	
Establishments with No Violations Cited	4,056		2,957	3,064	1,517*	

\*Due to COVID-19 inspections were not conducted from Mid-March through June 30, 2020.

	FY 2016/17	FY 2017/18	FY 2018/19	FY 2019/20
Citations Modified Down to \$5,000	1	2	1	1

Number of Violations by Fiscal Year							
Violation	FY 2016/17		FY 2017/18	FY 2018/19	FY 2019/20		
CCR §979 Non-electrical instruments - not disinfected properly	10,269		8,116	8,129	5,135		
<b>CCR §988</b> Storage and labeling of liquids, creams, powders and cosmetics	4,921		4,286	4,369	2,761		
<b>CCR §981(a)</b> No disposal of instruments and supplies that cannot be disinfected	4,189		3,854	3,729	2,372		
CCR §965 Proper display of license	3,651		3,019	3,427	2,494		
CCR §986* Neck duster and brushes not disinfected or stored properly	4,106		3,513	3,908	2,936		
*CCR §986 Verbiage was updated effective J	lanuary 1, 2016						

	FY 2017/18	FY 2018/19	FY 2019/20
Average fine amount pre-appeal	\$873	\$697	\$782
Average fine amount post-appeal	\$589	\$557	\$571

DRC Annual Costs						
	FY 2017/18	FY 2018/19	FY 2019/20			
Travel Expenses	\$26,008	\$19,403	\$13,006			
Board Member Wages	\$16,700	\$11,300	\$6,500			
Staff Wages	\$16,691	\$10,116	\$6,545			
Total Cost	\$59,399	\$40,819	\$26,051			

DRC Statistics							
	FY 2017/18	FY 2018/19	FY 2019/20				
Total Appeals Received	1157	1146	914				
Appeals Pending at FY End	314	252	466				
Scheduled	1450	1176	682				
Appeared	885	735	434				
Defaulted	340	244	170				
Withdrawals	225	197	78				

Administrative Law Judge (ALJ) Appeals						
	FY	FY	FY			
	2017/18	2018/19	2019/20			
Total Appeals Referred to ALJ	22	18	17			
Appeals Pending at FY End	17	15	17			
Scheduled	29	24	24			
Appeared	20	13	13			
Defaulted	3	3	5			
Withdrawals	6	8	6			
Hearings	22	13	13			
Affirmed	14	7	8			
Modified	6	6	4			
Dismissed	2	0	1			

Cost Recovery Ordered FY 2017 through FY 2018						
Revocation	Surrenders	Probationers				
20 cases	11 cases	78 cases				
\$73,954.25	\$66,055.00	\$193,520.10				

Table 11. Cost Recovery (list dollars in thousands)							
	FY 2016/17	FY 7 2017/18		FY 2018/19	FY 2019/20		
Total Enforcement Expenditures	\$881,474		\$808,034**	\$839,775	\$1,074,010		
Potential Cases for Recovery*	85		67	80	85		
Cases Recovery Ordered	38		32	48	40		
Amount of Cost Recovery Ordered	\$105,656		\$91,841	\$123,780	\$116,078		
Amount Collected	\$76,488		\$82,555	\$83,179	\$80,170		

\* Potential Cases for Recovery" are those cases in which disciplinary action has been taken base on violation of the license

practice act. \*\* FI\$Cal FM 12 06/30/2018 Accounts 5340310, 5340320, 5340510, 5340540, 5340540, 5340580, 5342500. Numbers not finalized as of 10/01/2018

Table 12. Restitution	(list dollars in thousands)		
	FY 2017/18	FY 2018/19	FY 2019/20
Amount Ordered	0	0	0
Amount Collected	0	0	0

## HOW TO – Join – DCA WebEx Event



The following contains instructions to join a WebEx event hosted by the Department of Consumer Affairs (DCA).

NOTE: The preferred audio connection to our event is via telephone conference and not the microphone and speakers on your computer. Further guidance relevant to the audio connection will be outlined below.

1. Navigate to the WebEx event link provided by the DCA entity (an example link is provided below for reference) via an internet browser.

#### Example link:

https://dca-ca.webex.com/dca-ca/onstage/g.php?MTID=eb0a73a251f0201d9d5ef3aaa9e978bb5

California Department of Tech	nnoi × +							
← → C 🔒 dca-ca.w	ebex.com/mw3300/mywebex/default.do?nom	enu=true&siteurl=dca-ca&	kservice=6&rnd=0.5620	03235914354&main_url=I	https%3A%2F%	2Fdca-ca.webex.com%2Fec3	3300%2Feventcenter%2Feve	ent%2FeventAction.do%3F
👖 Apps 🛛 PreProd SimpliGo	v 🛐 Prod SimpliGov 🛞 Christian Brothers	W3 Web Content Acces	Ferris Bueller's Day	W3 PDF Techniques   Te	OCA Passwo	ord Rese		
	California Department of Consumer Affa	irs						
Event Informatio	n: 3/26							
Event status:	6 Started					Join Event Now		
Date and time:	Thursday, March 26, 2020 10:30 am Pacific Daylight Time (San Francisco, Change time zone	GMT-07:00)				To join this event, provide	the following information.	
Duration:	1 hour					First name:		ă.
Description:						Last name:		
						Email address:		
By joining this event, you	are accepting the Cisco Webex Terms of Serv	ice and Privacy Statemen	L.			Event password:		Ð
							Join Now	
							- Join by brow	vser NEW!
							If you are the ho	st. start vour event.

2. The details of the event are presented on the left of the screen and the required information for you to complete is on the right. NOTE: If there is a potential that you will participate in this event during a Public Comment period, you must identify yourself in a manner that the event Host can then identify your line and unmute it so the event participants can hear your public comment. The 'First name', 'Last name' and 'Email address' fields do not need to reflect your identify. The department will use the name or moniker you provide here to identify your communication line should you participate during public comment.

## HOW TO – Join – DCA WebEx Event



→ C  dca-ca.v	rebex.com/mwssoo/mywebex/defaulcdomon	nenu=true&siteurl=dca-ca&service=6&rnd=0.56	20032339143340cmain_un=	https://dx/wzr/wzruca-ca.webex.com/wzreco	500%2revencenter%2revent%2reventAction
pps 🛛 PreProd SimpliG	ov 🛛 Prod SimpliGov 🛞 Christian Brothers	W3 Web Content Acces 💶 Ferris Bueller's Day	W3 PDF Techniques   Te	OCA Password Rese	
	California Department of Consumer Affa	lirs			
Event Informati	on: 3/26				
vent status:	Started			Join Event Now	
ate and time:	Thursday, March 26, 2020 10:30 am Pacific Daylight Time (San Francisco Change time zone			To join this event, provide t	the following information.
uration:	1 hour			First name:	ă.
escription:				Last name:	
				Email address:	
				Event password:	····· @
				Event password:	·9
	u are accepting the Cisco Webex Terms of Ser	vice and Privacy Statement.		Event password:	
	are accepting the Cisco Webex Terms of Sen	vice and Privacy Statement.		Event password:	<b>▼</b>
	J are accepting the Cisco Webex <u>Terms of Ser</u>	vice and Privacy Statement.		Event password.	▼
	J are accepting the Cisco Webex Terms of Sen	vice and Privacy Statement.		Event password:	Join Now -≓ Join by browser NEW!

3. Click the 'Join Now' button.

NOTE: The event password will be entered automatically. If you alter the password by accident, close the browser and click the event link provided again.

4. If you do not have the WebEx applet installed for your browser, a new window may open, so make sure your pop-up blocker is disabled. You may see a window asking you to open or run new software. Click 'Run'.



Depending on your computer's settings, you may be blocked from running the necessary software. If this is the case, click 'Cancel' and return to the browser tab that looks like the window below. You can bypass the above process.



# Starting Webex...



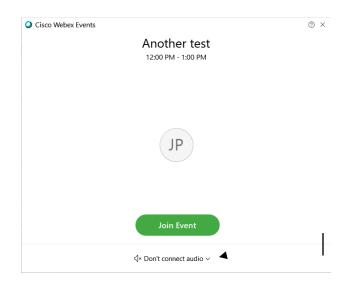
Still having trouble? Run a temporary application to join this meeting immediately.

- 5. To bypass step 4, click 'Run a temporary application'.
- 6. A dialog box will appear at the bottom of the page, click 'Run'.



The temporary software will run, and the meeting window will open.

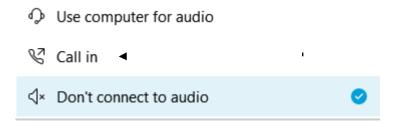
7. Click the audio menu below the green 'Join Event' button.



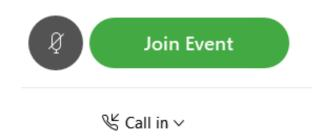
8. When the audio menu appears click 'Call in'.







9. Click 'Join Event'. The audio conference call in information will be available after you join the Event.



10. Call into the audio conference with the details provided.

	Call In	×
Call in from an	other application 🛈	
1. Call		
US Toll	2	
Show all glob	al call-in numbers	
2. Enter		
Access code Attendee ID	# #	

NOTE: The audio conference is the preferred method. Using your computer's microphone and speakers is not recommended.



Once you successfully call into the audio conference with the information provided, your screen will look like the screen below and you have joined the event.

Congratulations!

O File Edit View Communicate Participant Event Help	Cisco Webex Events	_ 🗆 ×
Los For You Young Carobar Lad	SO	
	8	

NOTE: Your audio line is muted and can only be unmuted by the event host.

If you join the meeting using your computer's microphone and audio, or you didn't connect audio at all, you can still set that up while you are in the meeting.

Select 'Communicate' and 'Audio Connection' from top left of your screen.



0				
<u>F</u> ile <u>E</u> dit <u>V</u> iew		<u>P</u> articipant	Even <u>t</u>	<u>H</u> elp
0	<u>A</u> udio Cor	nnection		

The 'Call In' information can be displayed by selecting 'Call in' then 'View'

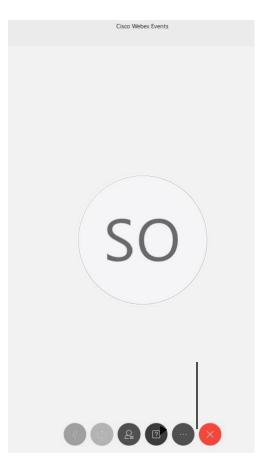
	Audio Connection
	You're not connected to audio.
Connect to aud	lio
ပာ Use co	omputer for audio 🕸
😵 Call in	

You will then be presented the dial in information for you to call in from any phone.



### Participating During a Public Comment Period

At certain times during the event, the facilitator may call for public comment. If you would like to make a public comment, click on the 'Q and A' button near the bottom, center of your WebEx session.

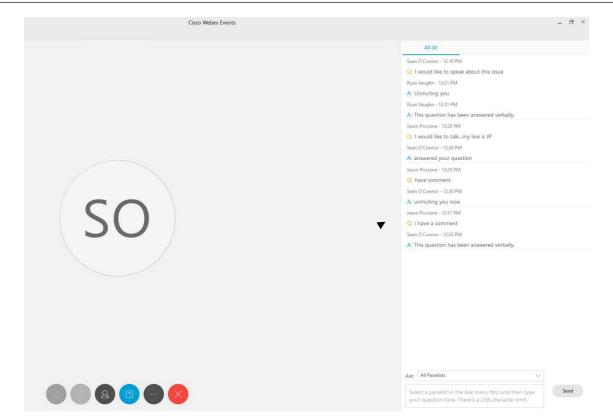


This will bring up the 'Q and A' chat box.

NOTE: The 'Q and A' button will only be available when the event host opens it during a public comment period.

## HOW TO – Join – DCA WebEx Event





To request time to speak during a public comment period, make sure the 'Ask' menu is set to 'All panelists' and type 'I would like to make a public comment'.

Attendee lines will be unmuted in the order the requests were received, and you will be allowed to present public comment.

NOTE: Your line will be muted at the end of the allotted public comment duration. You will be notified when you have 10 seconds remaining.